
VIZIO





What's in the box Smart TV, power cable, remote, batteries, and TV feet with screws.

What you need

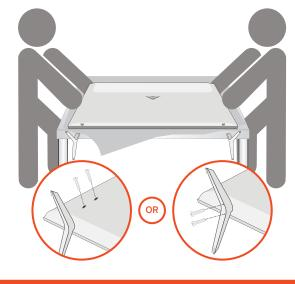
Phillips head screwdriver, broadband internet connection, and VIZIO Mobile app.

Wall mounting your TV? See the full user manual for wall mount specifications.



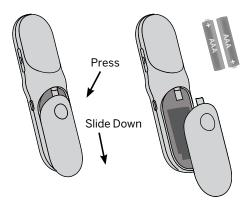
Support the TV on both sides and lay on a padded flat surface. Install the TV feet according to the image below.

TV feet may vary depending on model.



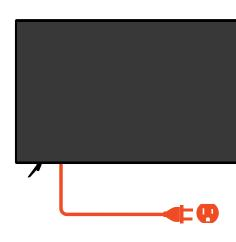


Insert the 2 included AAA batteries into the remote control.





Connect the TV power cable into a wall outlet. If you have a soundbar, connect it to your TV's HDMI eARC port.



Take control with VIZIO Mobile

The smarter, easier way to control and personalize your TV.



Scan to download

*VIZIO Account required for Smart TV functionality and product updates.



Device control Launch your favorite apps, movies, and TV shows, as well as powering on/off devices, adjusting volume and more.

Content on command Use voice to access your favorite apps, movies, and TV shows.

VIZIOgram Instantly share life's memorable moments to your VIZIO TV.

VIZIO Account A single place to view subscriptions, track receipts, and update payment methods.

Get to know your Smart TV

Picture mode Adjust to your perfect picture. Press the settings button (🌣) on your VIZIO TV remote and select PICTURE MODE. We recommend BRIGHT.

Customize your apps Get to your shows faster. Head to your VIZIO Home Screen and find APPS on the sidebar. From APPS navigate to HOME SCREEN APPS to customize.

ClearDialog Hear every word with the ClearDialog setting. Press the settings button 🔇 on your VIZIO TV remote and select ALL SETTINGS > AUDIO > ClearDialog, and choose a level.

Bluetooth headphone support Pair your Bluetooth headphones. Press the settings button 🔅 on your VIZIO TV remote and select PAIR HEADPHONES.

Soundbar audio control menu Audio settings may be adjusted easily via the on-screen menu, when connected to select VIZIO Soundbars using HDMI.

Give a voice to your commands VIZIO Voice Remote lets you control your favorite content with your voice with the click of a button.

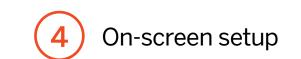




Need more help? Scan for additional support.

Please read the full User Manual at support.vizio.com/s/user-manual-search before operating your VIZIO product and keep it for future reference. Purchase subject to full VIZIO Terms and Conditions including Binding Arbitration Agreement, which may be viewed at vizio.com/en/terms/terms-of-service. By using this device, you accept those Terms and Conditions. This unit is equipped with Automated Content Recognition ("ACR") Technology which (when enabled) is able to use video data to recognize what is playing on the TV and send information back to VIZIO about what is showing ("Viewing Data"). Declining Viewing Data collection will not change the functionality of your device. To learn more, please see VIZIO's Privacy Policy at www.vizio.com/privacy. © 2023 VIZIO, Inc. All rights reserved.

Quick Setup Guide



Follow the on-screen instructions to complete your TV setup and enjoy.

See the online user manual for a full walk-through.



Enjoy exclusive access to 260+ free channels and 6,000+ movies and shows On Demand.

> Complete your home theater experience with a VIZIO Soundbar



Scan here to shop VIZIO Soundbars.